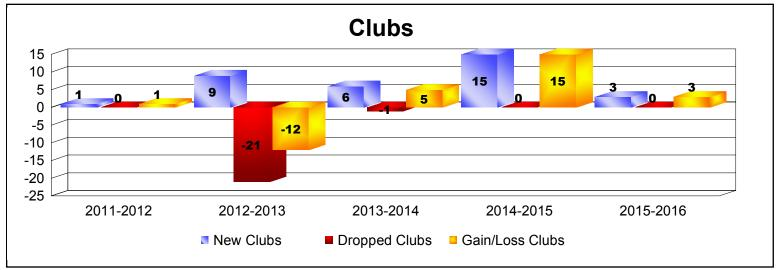
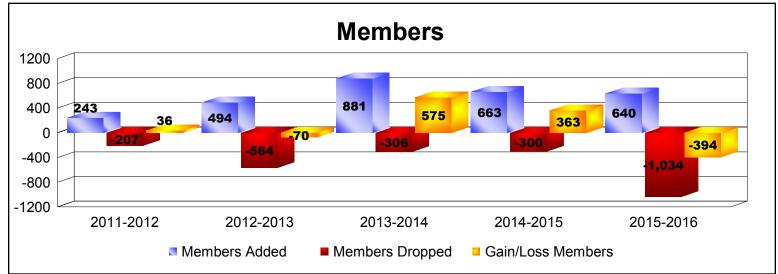
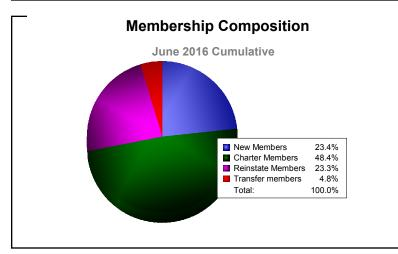
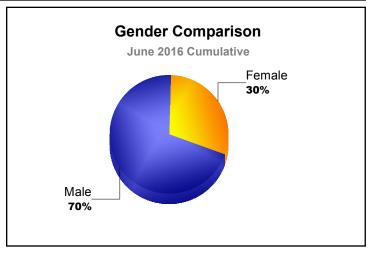
District 305 S As of June 2016 Cumulative

Year	New Clubs	Dropped Clubs	Gain/ Loss Clubs	New Members	Charter Members	Reinstate Members	Transfer Members	Total Member Added	Total Members Dropped	Gain/ Loss Members
2011-2012	1	0	1	206	23	12	2	243	-207	36
2012-2013	9	-21	-12	232	209	46	7	494	-564	-70
2013-2014	6	-1	5	515	221	131	14	881	-306	575
2014-2015	15	0	15	263	362	13	25	663	-300	363
2015-2016	3	0	3	150	310	149	31	640	-1034	-394
Average	7	-4	2	273	225	70	16	584	-482	102









MBR0065 Page 1 of 1 9/15/2016 10:45:31AM